Virus_Checker

John Veldthuis

COLLABORATORS				
	<i>TITLE</i> : Virus_Checker			
ACTION	NAME	DATE	SIGNATURE	
WRITTEN BY	John Veldthuis	February 12, 2023		

REVISION HISTORY				
NUMBER	NUMBER DATE DESCRIPTION		NAME	

Contents

1	Viru	ls_Checker	1
	1.1	Virus_Checker Help	1
	1.2	Virus_Checker/Important	2
	1.3	Virus_Checker/Shareware Notice	2
	1.4	Virus_Checker/Registration	3
	1.5	Virus_Checker/Presentation	4
	1.6	Virus_Checker/Main Window	5
	1.7	Virus_Checker/Command Line Options	6
	1.8	Virus_Checker/Icon ToolTypes	8
	1.9	Virus_Checker/Security	9
	1.10	Virus_Checker/4eb9 Link Virus	10
	1.11	Virus_Checker/Locale	10
	1.12	Virus_Checker/How to install Elm	11
	1.13	Virus_checker/Lha	11
	1.14	Virus_Checker/AppIcon	11
	1.15	Virus_Checker/Disclaimer	12
	1.16	Virus_Checker/Author Info	13
	1.17	Virus_Checker/Files	13
	1.18	Virus_Checker/Arexx	14
	1.19	Virus_Checker/Credits	16
	1.20	Virus_Checker/Options	17
	1.21	Virus_Checker/Watch	18
	1.22	Virus_Checker/Scan	19
	1.23	Virus_Checker/Quit	19
	1.24	Virus_Checker/Option XFDMaster	19
	1.25	Virus_Checker/Option UseWindow	19
	1.26	Virus_Checker/Option IgnoreBB	20
	1.27	Virus_Checker/Option Unpack	20
	1.28	Virus_Checker/Option DFxBB	20
	1.29	Virus_Checker/Option Scan	20

1.30	Virus_Checker/Option Capture	20
1.31	Virus_Checker/Option UseBBLib	21
1.32	Virus_Checker/Option LHA	21
1.33	Virus_Checker/Option BBFile	21
1.34	Virus_Checker/Option DFxFull	21
1.35	Virus_Checker/Option HotKey	21
1.36	Virus_Checker/Option TempDir	21
1.37	Virus_Checker/Option Save	22
1.38	Virus_Checker/Option CloseWind	22
1.39	Virus_Checker/Option ArexxScan Window	22
1.40	Virus_Checker/Option AppIcon On	22
1.41	Virus_Checker/&	22
1.42	Virus_Checker/string	23
1.43	Virus_Checker/Add	23
1.44	Virus_Checker/Remove	23
1.45	Virus_Checker/CheckNow	23
1.46	Virus_Checker/Check	24
1.47	Virus_Checker/History"	24

Chapter 1

Virus_Checker

1.1 Virus_Checker Help

Virus_Checker v7, Copyright © 1990-1995 by John Veldthuis

```
~Presentation~~~~~~
       What is Virus_Checker
~Important~notes~~~~~
       Please Read this
~Shareware~Notice~~~~~
       Virus_Checker is not free
~Security/PGP~~~~~~~
       How do I know this is not a virus
~Registration~~~~~~~
       Fill me out and mail me
~Main~Window~~~~~~~
       Main Virus_Checker window
~Command~Line~Options~
       Start Virus_Checker from SHELL
~Icon~ToolTypes~~~~~~
       ToolTypes Virus_Checker uses
~Workbench~AppIcon~~~~
       Drag and Drop checks
~Files~Needed~~~~~~
       Files required by Virus_Checker
~Localization~~~~~~~
       Yep Virus_Checker is locale aware
~Installing~~~~~~~
```

```
How to install Virus_Checker

~$4eb9~Link~Virus~~~~

SPECIAL NOTE ON THIS VIRUS

~LHA/LZH~Files~~~~~

Checking into LHA/LZH files

~Arexx~Port~~~~~~

Arexx commands

~Disclaimer~~~~~~

And now for something completely different

~Author~Info~~~~~~

About the Author

~Credits~~~~~~

Thanks Guys

~History~~~~~~

How things got to here
```

1.2 Virus_Checker/Important

Some important notes for Virus_Checker

The configuration file has changed for version 7 of Virus_Checker. The old one is no longer valid so please delete the file s:Virus_Checker.config

Also Virus_Checker will now pick up all the files that it requires from at least 2 places. It will first try PROGDIR: then the alternative place. Virus_Checker will save any of the files it needs to back from where it read it from.

```
See Virus_Checker
Files
for details
```

Please send bug reports to vcbugs@tower.actrix.gen.nz Please send suggestions to vcsuggestions@tower.actrix.gen.nz

1.3 Virus_Checker/Shareware Notice

This program is SHAREWARE.

Virus_Checker for me is mainly a hobby but it does cost quite a bit. Therefore I took the decision to make Virus_Checker SHAREWARE.

The cost is a very small US\$20. For this you get some key details that will

unlock a feature in Virus_Checker. The key will be valid for all releases of Virus_Checker so you don't need to get new details each time a new release is put out

The best way to send this to me is in cash. I can take just about any kind of cash as long as they are notes. Our banks will not take coins. Thus if you are in Australia then send Australian dollars. I prefer US dollars however.

If you cannot send cash then please send a bank draft drawn on a major bank. I cannot accept postal money orders. Our banks will just not accept them.

```
For my e-mail/postal adddress refer to the
Author~Info
. And please, include
YOUR e-mail address if you send me letters.
```

If you are in a hurry to get your details and have an internet e-mail address and have a PGP public key then e-mail me your public key and I can send the details over internet.

Please fill out the Registration form and mail it to me with payment Please make sure that name and address is clear as it takes ages sometimes to decypher some peoples scrawls.

1.4 Virus_Checker/Registration

	<pre>************************************</pre>	**
Mail to:	John Veldthuis 21 Ngatai Street Manaia, Taranaki, 4851 New Zealand	
First Name: _	Last Name:	
Street:		
City:		
State/Provinc	ce:	
Country:		

Email:

Registration of Virus_Checker will unlock a few features that are present in Virus_Checker that will not work unless you have a key. At present this is the ability to check files inside LHA/LZH files.

This key will only work under WB2.04 or better but if you have WB1.3 then you can still send the fee in and I will send you a key. It will of course not do much. You will receive in the mail (or email if you have a PGP public key) details to enter into the MakeKey program that comes with the Virus_Checker archive.

The cost of the Shareware fee is US\$20 or equivilent. By this I mean I can take other money as long as it is in notes. No coins will be accepted. Postal money orders are not accepted either due to our banks not taking them. Any bank drafts or cheques must be in US funds or New Zealand funds.

Signature

Date

1.5 Virus_Checker/Presentation

1

Shareware

This piece of software is

Virus_Checker

Virus_Checker, Copyright (c) 1990-1995 by John~Veldthuis

(johnv@tower.actrix.gen.nz)

Virus_Checker is a program that can be used on any Amiga that is running Workbench 2.04 or better. Versions before version 7.0 will run on any Amiga regardless of the Workbench. Yep it should even work on 1.1

Virus_Checker is designed to hunt out Amiga viri and kill them dead. It also scans memory on startup and checks all suspect vectors. It also checks certain memory locations every 2 seconds for infection. You will be able to use the program without reading this file but for best advantage you should read it all.

Any comments or problems with any of the documentation or the program itself are welcome; if you can't get electronic mail to me, please feel free instead to drop me a note via the overland mail~address given below.

Virus_Checker is written in 100% Assembly code using Cygnus Ed, Macro68, and Debugged using Powervisor. Metascope is just not up with it anymore

1.6 Virus_Checker/Main Window

Main Window and short intro

When Virus_Checker starts up it will do a number of things before you even see anything appear. First thing it does is initialise itself and then checks itself for changes that have been made. It then loads the files it needs and checks them. Next it checks memory for any infection. Next on the list is to see if the user gave it a file to scan. If yes then it scans these file/files. Next it checks the first file in s:startup-sequence for any viri. This is a common place for infection. Last thing it does is check any floppy disks that may be in the drives.

At this stage the main window will open. It will not open if you told it not to though. The main window can open in 2 states. Full or ICON mode.

The layout is below

```
Closebutton
                                             ToBack
                                      Zoom
  |[.]
                                         [[]] [[]]|
  I.
                                                  T
               ~Options~
               File/Dir~Watch
               ~Scan~Files~
                 Check Now
               ~Quit~
                  I
```

Clicking on the close gadget will make all the open Virus_Checker windows close. This does not actually stop Virus_Checker but just makes all the

windows close. Virus_Checker is still on guard.

Clicking on the Zoom gadget will make Virus_Checker change back and forth from between it's normal open state and it's ICON state. The ICON state is basically just a TitleBar.

Clicking on the ToBack gadget will send the Virus_Checker Main window behind all the other open windows.

MENUS

Project/File Scan

This menu will bring up the Scan Requester so that you can enter a file or directory name to scan for viri.

Project/Full Memory Check

This menu will cause Virus_Checker to do another complete memory check. This is the same one that is done at start up.

Project/Save Config

This menu will cause Virus_Checker to save it's current configuration to it's configure file.

Project/Stats

This menu just gives you some data on the disks checked, files scanned and viri found since it was started.

Project/About

This menu tells you what version you are using of different things.

Project/Quit

Causes Virus_Checker to stop and remove itself from memory.

Window/Snapshot window

This menu takes a snapshot of Virus_Checker's current window position and saves it to it's internal data table. If you then select Save Config then Virus_Checker will open up in the state that you snapshoted it in.

1.7 Virus_Checker/Command Line Options

Command Line Options

Usage: Virus_Checker U=UNPACKOFF/S,B=BOOTBLOCKLIB/S,N=NOWINDOW/S, CBB=CHECKRADBB/S,XFD/S,STDOUT/S,AUTOSCAN/S,CX_POPKEY/K, QUIT/S,D=DIR/M Available options: -----

U=UNPACKOFF

This option turns off the use of unpack.library for uncrunching files. It does not affect the LHA/ZOO unpacking in the registered version. The reason for this option is that unpack.library sometimes will crash the machine on certain crunched files it thinks it knows about but does not. If you have trouble with Virus_Checker crashing try this one and see if it fixes the problems.

This can be also turned off using the Options Window.

B=BOOTBLOCKLIB

Using this option will tell Virus_Checker to use BootBlock.library to check for bootblock viri. There are many viri in this library that Virus_Checker does not know about so it is best to leave this on all the time anyway. This can also be changed in the Options Window

N=NOWINDOW

This overrides the normal Virus_Checker options and causes Virus_Checker to run without opening it's window This option can be set in the Options Window and saved

CBB=CHECKRADBB

This option makes Virus_Checker check the RAD: bootblock for any viri. RAD: is a normal disk and can be infected as well.

XFD

This option turns on XFDMaster.library checking. It handles crunched files as well

STDOUT

This option works in tandem with the D=DIR/M keyword. If you give this option then Virus_Checker will output anything it would normally display through a requester out throught the shell it was started from. This includes virus information and error messages.

AUTOSCAN

This option affects what happens when Virus_Checker gets a message from AmigaDOS that a file or directory has been changed. If this option is given then Virus_Checker will automatically scan the file/dir before telling you that it changed. This option can be changed in the Option Window

CX POPKEY

Using this you can tell Virus_Checker which key you wish to use to pop up the interface.

QUIT

This option can be used to make an already running Virus_Checker quit

DIR

If you supply a directory or file using this option then Virus_Checker will start scanning it as soon as it has started up.

1.8 Virus_Checker/Icon ToolTypes

Workbench ToolTypes

Virus_Checker can also be started from Workbench either through it's icon or in the WBStartup drawer. In this case Virus_Checker will then get it's commands through icon ToolTypes.

All of the ToolTypes are already in the Virus_Checker.info file. They have been disabled (except 1) by putting a () around them. To enable a ToolType simply remove the () and save it.

ToolTypes available are

DONOTWAIT

This is a Workbench ToolType and is required to be left enabled so that Workbench does not wait for Virus_Checker to finish.

UNPACKOFF

This option turns off the use of unpack.library for uncrunching files. It does not affect the LHA/ZOO unpacking in the registered version. The reason for this option is that unpack.library sometimes will crash the machine on certain crunched files it thinks it knows about but does not. If you have trouble with Virus_Checker crashing try this one and see if it fixes the problems. This can be also turned off using the Options Window.

BOOTBLOCKLIB

Using this option will tell Virus_Checker to use BootBlock.library to check for bootblock viri. There are many viri in this library that Virus_Checker does not know about so it is best to leave this on all the time anyway. This can also be changed in the Options Window

NOWINDOW

This overrides the normal Virus_Checker options and causes Virus_Checker to run without opening it's window This option can be set in the Options Window and saved This turns on xfdmaster.library which handles uncrunching packed files

CHECKRADBB

This option makes Virus_Checker check the RAD: bootblock for any viri. RAD: is a normal disk and can be infected as well.

AUTOSCAN

This option affects what happens when Virus_Checker gets a message from AmigaDOS that a file or directory has been changed. If this option is given then Virus_Checker will automatically scan the file/dir before telling you that it changed. This option can be changed in the Option Window

CX_POPKEY

Using this you can tell Virus_Checker which key you wish to use to pop up the interface.

DIR

If you supply a directory or file using this option then Virus_Checker will start scanning it as soon as it has started up.

1.9 Virus_Checker/Security

Security/PGP

All versions of Virus_Checker since 6.44 hav PGP sig files in the archive. This enables pgp to check that the file is infact the same one I released.

Below you will find my signed public key. Save this to a file and then enter pgp <filename> to add it to your keyring. Follow the PGP instructions to add it.

To check that the signature matches the file simply do PGP <filename>.sig <filename> PGP will warn you if the signature does not match the file.

An example of this is a recent hoax version of 6.6 which quick formats drives. If you had done the test above it would have told you it was fake.

This is not a 100% check but if you don't trust the key below email~me and ask for an official key.

Virus_Checker also has it's own internal checking for changes as well. Again this is not 100% but guards against the simple changing of version numbers. It also means it takes a better hacker to change the checksums

Virus_Checker will warn you of both checksum errors on itself and on the file VirusChecker.brain.

```
10 / 30
```

```
-----BEGIN PGP PUBLIC KEY BLOCK-----
Version: 2.6.2i
```

mQCNAi6h70wAAAEEANWu8csrvc6Z/JY21kiJwklSIDVltJKlxNGU47AFrIGUTcSD 12WNXFKSn/wdjVLJ6ATgRBeErtxPj8t9p7ple4/cN8uziYzC0gFbQdfH/CmcrM0e sPQJxcmkUiFG7BpENF9uqS2hNyL1HL4xH0wFXcN1PUZflGxtaQ0mtYy7jZfBAAUR tCpKb2huIFZ1bGR0aHVpcyA8am9obnZAdG93ZXIuYWN0cml4Lmdlbi5uej6JAHUD BRAurJ3meXjB50BD6aEBASAQAv46FGU1aiWZv3YCPsyDxUIfYe7Lz8iPnyJmLKec QD1ESHfac/90uBQvp1KIUWDBFFLt+j0pEzZbCHkNWmgJtF8JhGjzJ6EUn3Z75nps BbT6MJNYGptCQ3+xhTuTGBdun4CJAJUCBRAuskv2oNrznbERpEEBAS2qA/9GpqEY N43g7kDZbWN8kx1FPhcIuDRnZquLu/kdCyPMW0ZQ6SNWp+1+1J/MNdPVVmRvzxa csnAmeKFDGfWATr3v5Z9aWRsfxCUQI0+1T5IAqzxyj1D5vexvd1+wytXVisDcqMD djoZqbZmCL7cMBGerh1oWOD9AhiHqzTCx6/x44kAlQIFEC6wfvMNJrWMu42XwQEB oBsD/0xFuFxRRBvd1d94oTbMyBYensOB8iVPEE06W4Ai+CN4bUrwsEH0bossz51p XtekSA4BgpTWt9xthr0S2N1jQwNbcmBOG+rkA0hrhTafX1jRr55zNJk38eeCwJCm dGI5Z5xYLnzYe4hP5ToL1vTYQq+ZkMGZeZxTE/MAT5rr/IIF =1nZv

```
----END PGP PUBLIC KEY BLOCK-----
```

1.10 Virus_Checker/4eb9 Link Virus

Possible \$4eb9 Link Virus

This is a special check.

It warns you of a possible virus. The current practice in viri is to use a normal program of some fame, link in a virus and then call it something new and better. The lzx, dopus, etc fakes are all examples of this.

When you get this message come up it does not mean that the program is a virus but to be safe be extremely careful with it. Write protect all drives, switch off the computer for at least 30 seconds after you have finished running the program.

1.11 Virus_Checker/Locale

Localization

Virus_Checker is now localized and about 80 odd text strings can be altered. If you wish to translate these strings into another language then please

contact~me and I will send the information over to you.

Locale already done are

Nederlands

Swedish

1.12 Virus_Checker/How to install Elm

Virus_Checker comes with it's own installer script. This installs Virus_Checker onto the disk of your choice. It then asks where you want to run it from. The choices are S:User-Startup, SYS:WBStartup or Manually. Depending on your choice Virus_Checker may have to move a few files but it does tell you about this first.

1.13 Virus_checker/Lha

Checking into LHA/LZH Files

This option is only possible if you are registered . Once registered you can get Virus_Checker to look into these files.

Virus_Checker cannot remove any viri that are in the files but will warn you. When it finds one it will give a special out to the Scan

window or the

Arexx varibles in the format

Lhafile.lha->infected = SCA Virus

The Lhafile.lha is the filename of the infected archive and infected is the name of the file inside the archive. It may be several directories down but it is the name.

1.14 Virus_Checker/Applcon

Virus_Checker AppIcon

If Workbench is running when Virus_Checker starts up it will put an Application Icon on the main Workbench Window. The reason for this AppIcon is for Workbench users who want to check files. Simply select the files/dirs you want to check, then drag them over to the Virus_Checker AppIcon and drop

them on it. Virus_Checker will immediately start checking those things dropped on it.

****NOTE*****

If Virus_Checker finds a file called Virus_Checker_AppIcon.info in it's PROGDIR: then it will use this icon for the AppIcon instead of it's internal default one.

1.15 Virus_Checker/Disclaimer

Virus_Checker is (c) Copyright 1990-1995 by John Veldthuis, all rights reserved.

Any possesor of this version "Virus_Checker" for the Amiga is hereby granted a non-exclusive license permitting its use and/or redistribution, subject to the following terms and conditions.

Permission is hereby granted to freely redistribute this version of "Virus_Checker" via electronic bulletin board systems (BBS's), freely redistributable disk collections (such as provided by Fred Fish), service bureaus (BiX, GEnie, CompuServe, etc), and networks such as USENET, BITNET, and Internet, provided that such distribution includes this unmodified License, and all of the documentation files (README and .doc files), in addition to the executable, and with all copyright notices intact. Access to the source code must also be available and allowed.

This archive may be freely redistributed, but only in totally unchanged state, i.e. no files can be added, deleted, modified etc. All copyright notices in the program and its documentation must remain on their places. Also ".displayme" and other files, usually with "wonderful" ANSI graphics, so obvious at various BBS's, cannot be added.

Without prior written permission from the author, it is prohibited to sell or otherwise convey this version of "Virus_Checker" for monetary or other forms of compensation, other than the customery service and/or duplication fees as may be charged by the distribution mechanisms identified above.

It is further prohibited, without prior written permission from the author, to include this version of "Virus_Checker" in whole or in part, in the distribution of any commercial hardware or software package, or component thereof.

This version of "Virus_Checker" is provided "as is", without express or implied warranty. The author makes no claim or representation about the suitability of this software for any purpose.

The author disclaims any and all warranties with regard to this software, including all implied warranties of merchantability and fitness. In no event shall the author be liable for any special, indirect, or consequential damages, or any damages whatsoever resulting from loss of use, data, or profits, whether in an action of contract, negligence, or other tortious action, arising out of or in connection with the use or performance of this software.

AmigaGuide, AmigaGuide.info, amigaguide.library, WDisplay, WDisplay.info
 (c) Copyright 1992 Commodore-Amiga, Inc. All Rights Reserved.
 Reproduced and distributed under license from Commodore.

AMIGAGUIDE SOFTWARE IS PROVIDED "AS-IS" AND SUBJECT TO CHANGE; NO WARRANTIES ARE MADE. ALL USE IS AT YOUR OWN RISK. NO LIABILITY OR RESPONSIBILITY IS ASSUMED.

1.16 Virus_Checker/Author Info

Snail mail:

John Veldthuis 21 Ngatai Street Manaia, Taranaki, 4851 New Zealand New Zealand~

Phone: +64-(0)6-274-8409

UUCP/Internet:

johnv@tower.actrix.gen.nz

Internet Relay Chat (IRC) nick:

VirKiller or JohnV

1.17 Virus_Checker/Files

Files required by Virus_Checker and where they hide

Virus_Checker needs quite a few other files to function.

unpack.library

This library needs to be in LIBS: and is used for uncrunching packed files. It is also used to check into LHA/LZH files in the registered version.

xfdmaster.library

This library is used to also uncrunch packed files. If you want to use it then it must be in LIBS: as well. Also needed in LIBS: is the sub-directory XFD. This is where some of the decrunchers are held.

BootBlock.library

This library must also go into LIBS: it is used to check bootblocks of disks. See Bootblock.brain as well

BootBlock.brain

This file is used with BootBlock.library and must go into the L: directory to be of use.

Virus_Checker.config

This holds the configuration data for Virus_Checker. Once saved Virus_Checker reads it on startup and sets it self up the way you tell it to. This file can be in one of 2 places. PROGDIR: or S:. Virus_Checker knows where it loaded it from and will save it back there when told to. If the file does not exist at all and you save it it will be placed into PROGDIR:

Virus_Checker.watch

This file is a text file and can be changed with just a normal text editor. It holds the names of the files/directories being watched for changes. This file will be in either PROGDIR: or S: Again Virus_Checker knows where it loaded it from and will save it there. If it did not exist then it is saved to PROGDIR:

VirusChecker.brain

This file is used by Virus_Checker to keep track of the non-standard bootblocks you tell Virus_Checker to learn. It will be loaded from either PROGDIR: or L:. Again it will be saved back from where it was loaded from.

VCBrain

This file is found in PROGDIR: or s: and holds the Bootblocks learned

Virus_Checker.key

This is the keyfile for Virus_Checker and you should only have one of these if you have

registered . It can be in one of 3 places. PROGDIR:, The directory pointed to by the ENV: variable KEYPATH or in S:

1.18 Virus_Checker/Arexx

Virus_Checker Arexx commands

Virus_Checker does have an Arexx port and the name of the port is Virus_Checker. With this port you can get Virus_Checker to do things from external programs. Commands supported so far are QUIT eg. address 'Virus_Checker' 'quit' This causes Virus_Checker to shut down and quit RELOADBRAIN eg address 'Virus_Checker' 'reloadbrain' This will cause Virus_Checker to reload it's brain file. With this command you can update the brain and get Virus_Checker to reload it without having to get Virus_Checker to stop SCAN eg address 'Virus_Checker' 'scan filename' This command causes Virus_Checker to go out and scan the file or directory given. All requesters will be turned off so it can be used un-attended. The get the results back to the program Virus_Checker sets some ARexx variables. These are a stem variable called VCHECK VCHECK.0.0 holds how many viri where found. 0 = none. VCHECK.i.1 holds the file names of the files infected VCHECK.i.2 holds the name of the virus that infected the file for example if Virus_Checker found 2 files infected. 1. SYS:C/LIST infected with the SCA virus 2. SYS:WBStartup/runme infected with the Saddam virus and SYS: was scanned the results would be VCHECK.0.0 = 2VCHECK.1.1 = SYS:C/LIST VCHECK.1.2 = SCA VCHECK.2.1 = SYS:WBStartup/runme VCHECK.2.2 = SaddamNOTIFYWATCH eg address 'Virus_Checker' 'NOTIFYWATCH password' This command and the next are very special. They work in conjunction with the file watch list. Whenever Virus_Checker gets a signal that a file or directory that it is watching has changed it will warn you. If you have Autoscan turned on and give this command to Virus_Checker it will report to you the results. The command will not return to you until something has happened and that is why the following command is for. If you need to cancel the notifywatch then you will need to use the following command to get it to release your script. This command is of ideal use for BBS systems. You could set Virus_Checker

to watch your uploads: directory and when a user uploads a file it will scan it and return the results to you. An example is

/* Notifywatch example */

```
options results
address 'Virus_Checker' 'WATCHNOTIFY Mypassword'
if VCHECK.0.0 = 0 then do
   say 'No viruses found in scan'
   exit
end
say 'Viruses found: ='VCHECK.0.0
do i o 1 to VCHECK.0.0
   say 'Filename was 'VCHECK.i.1' and virus was 'VCHECK.i.2
end
exit
```

STOPNOTIFYWATCH

eg. address 'Virus_Checker' 'STOPNOTIFYWATCH Mypassword'

This command will free a watch started by the WATCHNOTIFY command. You only need to give it the password given in the command above. You will need to do it from a seperate script as the other one will be waiting for the return still.

NOTE: The password is case sensitive and needs to match the one given in the WATCHNOTIFY command

1.19 Virus_Checker/Credits

CREDITS

My thanks go out to...

Thomas Neumann For the inclusion of unpack.library

Georg Hörmann For the inclusion of xfdmaster.library.

David Dustin For the assembly code for the MakeKey program. and heaps of help with docs for WB3.1

Leo Davidson For Arexx script for use with Virus_Checker and DOpus 5

ARexx Developed on an Amiga 1000 and is a 100% Amiga product.

Tim Nugent For picture of where I live

Markus Schmall For help with the Illegal Access virus

Locale translations

Nederlands Jan Hendrik Lots Swedish Jon Malmquist

And especially to my Beta Testers who found heaps of bugs and made many a good suggestion. In no particular order

Leo Davidson Ben D. Rogers David Oakes Andrew Dowds Brad Rogers

John Veldthuis

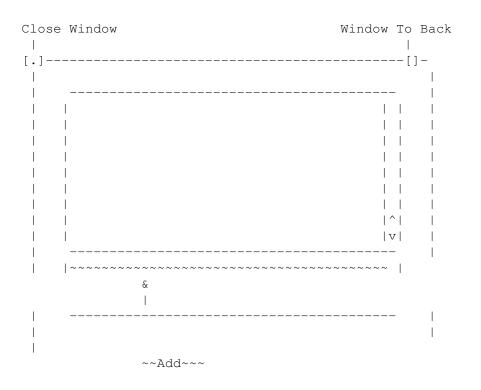
1.20 Virus_Checker/Options

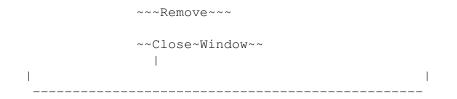
```
Virus_Checker Options Window
               _____
Close Gadget
                             Window to Back
|
-[.]-----[]-|
1
                                       | Use XFD Master
          \sim
          Ignore Capture Vectors |
Use Window
          ~
          Use BootBlock.library |
| Ignore BB Read Error
          Check into LHA/LZH Files |
Unpack Files
          \sim
       BootBlock File Check |
| Check DF0 BootBlock
         Check DF0 Full |
| Check DF1 BootBlock
          \sim
          Check DF1 Full |
| Check DF2 BootBlock
          \sim
       Check DF2 Full |
| Check DF3 BootBlock
```

```
Check DF3 Full |
Scan Watch Change
            Arexx Scan Window
                                 L
            AppIcon On
                                  L
L
     PopUp HotKey
T
           lcommand~shift~help
                  | Tempory Directory
           RAM:VCTEMPArc/
                            L
                                             L
            Save~Options
            Close~Window
              |
L
```

1.21 Virus_Checker/Watch

Watch Files/Dirs





1.22 Virus_Checker/Scan

Scan Files

Clicking on this button will bring up the ASL Requester. You can then select a drive/directory/file to check for viri.

Clicking on cancel will cause the scan to be aborted.

Click on Okay once you have selected what you want scanned.

1.23 Virus_Checker/Quit

Quit ====

Pretty obvious what this button does

1.24 Virus_Checker/Option XFDMaster

XFDMaster

Turning this Checkbox gadget on will cause Virus_Checker to use the xfdmaster.library. This library is used to uncrunch files that are packed to save space. A virus could be packed inside one of these files.

1.25 Virus_Checker/Option UseWindow

Use Window

Setting this option causes Virus_Checker to open it's main window when it starts up. With it off the window will not open

1.26 Virus_Checker/Option IgnoreBB

Ignore BB Read Error

By turning this Checkbox gadget on it will tell Virus_Checker to ignore putting up a requester when it can't read a BootBlock from a disk. This is extremely handy if you use MSDos disks as Virus_Checker cannot read them normally

1.27 Virus_Checker/Option Unpack

Unpack Files

Turning this Checkbox gadget off causes Virus_Checker not to use unpack.library at all when loading files to be checked. unpack.library can cause crashes on some crunched files due to it thinking it knows what the cruncher is when it is in fact a diffrent one (usually newer ones)

1.28 Virus_Checker/Option DFxBB

Check DFx Bootblock

Selecting these Checkbox gadgets tells Virus_Checker to check the bootblock and the first file in the startup-sequence, plus a few other special files for viruses on any disk inserted into a floppy

1.29 Virus_Checker/Option Scan

Scan Watch Change

Selecting this Checkbox gadget tells Virus_Checker to automatically scan any file or Directory that is being watched by Virus Checker should it change

1.30 Virus_Checker/Option Capture

Ignore Capture Vectors

Setting this Checkbox gadget tells Virus_Checker to ignore anything in the capture vectors. These vectors are used to survive reboots so viri usually go for them.

21 / 30

1.31 Virus_Checker/Option UseBBLib

Use BootBlock.library

Setting this Checkbox gadget tells Virus_Checker to use the BootBlock.library when checking Bootblocks for viri. This library knows about some viri that Virus_Checker does not so it is best left on.

1.32 Virus_Checker/Option LHA

Check Into LHA/LZH Files

This Checkbox gadget is only active if you are a registered user. Selecting it will tell Virus_Checker to look into the archive for any viri hiding there. Saves having to unpack the whole archive.

1.33 Virus_Checker/Option BBFile

BootBlock File Check

Selecting this Checkbox gadget tells Virus_Checker to check any files that it checks for BootBlock viri. This is basically a tool for me but was added anyway. WARNING: If you turn this option on there may be some false detections in normal files. Use it with caution

1.34 Virus_Checker/Option DFxFull

Check DFx Full

Selecting these Checkbox gadgets compliments the bootblock checks. If selected and a floppy is put in the drive then Virus_Checker will automatically start scanning the whole disk for viri.

1.35 Virus_Checker/Option HotKey

Popup HotKey

This is the key combination that is used to POP the Virus_Checker main window open if it is not open already.

1.36 Virus_Checker/Option TempDir

Tempory Directory

This string gadget is only of use to registered users. When unpack.library looks into LHA/LZH files it requires a tempory directory to do so. This is that directory.

WARNING: WARNING: WARNING: unpack.library deletes anything in this directory when it removes it's files so make sure that nothing of importance is in them. You have been warned.

1.37 Virus_Checker/Option Save

Save Options

This will save all the options to the file PROGDIR:Virus_Checker.config or S:Virus_Checker.config depending on where it was loaded from.

1.38 Virus_Checker/Option CloseWind

Close Window

Pretty obivous what this one does. Closes the window

1.39 Virus_Checker/Option ArexxScan Window

Arexx Scan Window

Setting this button will tell Virus_Checker to open the Scan display window when scanning files by ARexx. Turning it off will not see the files as they are scanned.

1.40 Virus_Checker/Option Applcon On

AppIcon On

Turning this gadget on will allow Virus_Checker to create an AppIcon on your Workbench. Workbench has to be running before Virus_Checker so that the AppIcon can be made. However if you start Workbench after Virus_Checker has been started you can get Virus_Checker to create an AppIcon by turning this option off (if needed) and then back on.

1.41 Virus_Checker/&

&

This gadget will bring up the ASL File Requester and you can enter a file or diretory to watch. Selecting it will automatically enable the string gadget and enter the dir/file name in there. Then simply hit the return key to enter the name.

1.42 Virus_Checker/string

This string gadget is used to enter the name of the file or directory to be watched. If you selected a name in the ListView gadget then the name will automatically be put in here as well.

1.43 Virus_Checker/Add

Add

```
Clicking on this gadget will activate the
string
gadget above it and allow
you to enter the name of a file or directory to watch
```

1.44 Virus_Checker/Remove

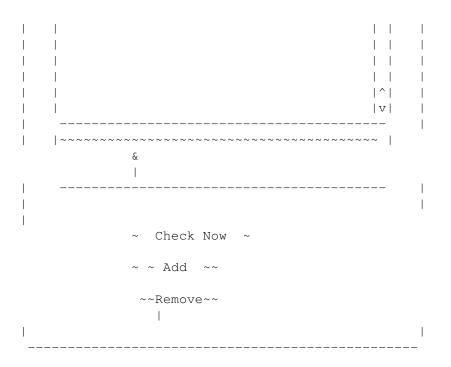
Remove

Clicking on this gadget will delete the name from the list of watched files/directories that is specified in the string gadget above it.

1.45 Virus_Checker/CheckNow

Check Files Now

Close Window Window To Back | [.]-----[]-_____



1.46 Virus_Checker/Check

Check Now

Selecting this gadget will start Virus_Checker checking all files and directories listed in the Check Files Now Listview gadget.

1.47 Virus_Checker/History"

Version 7.0

Internal release only. First runable version after re-write. Done are Locale support, Options window, WatchList window, File Check requester, memory checks, bootblock checks. All files related to Virus_Checker such as it's config, brain, and key files will be got first from PROGDIR: then from the default location. Libraries still need to be in libs:

Version 7.1

7/7/95

Got Display option working for Bootblock virus find. Found a buffer too small and overwriting memory not used by VC. Did not cause problems till something else tried to run.

8/7/95

Finished off bootblock stuff. learning stuff was last to go in. Maybe need

better error messages. Sent out to beta testers for a try and look

Version 7.2

9/7/95

Put in Zoom gadget so can be used as titlebar again. Added Snapshot window and Save config to Main menu. Fixed up Gadget display on GUI. Overlapped in topaz 8. Simple maths fault. However it did bring to light a new problem when window too big and dropped back to topaz 8. When window closed and another gadget clicked it changed to the font just used. Re-programmed Openwindow to correct.

10/7/95

Found bug in menu colors. Set the wrong Tags for LayoutMenuA(). That took alot of searching and head scratching. Added close button to file/dir window. Enabled R key in this window as well May have found bug in Enforcer hit with this window as well Started on adding file scanning in. Uses in the following manner. Check if XFD turned on. If on check if file crunched, if not then try to use unpack.library to read file, if unpack.library not there just read file in as is and check. Sent out for Beta testing

Version 7.3

11/7/95 -> 14/7/95

Away at a course for the next 4 days for work. Wont be doing much on this

15/7/95

Found bug causing crash when all windows closed and hide interface selected in commodities exchange program. Finally found bug in File/Dir watch window for enforcer hits. It was a call to FreeGadgets(). The gadget pointer should have been in A0. I had it in A1. I thought I checked that one 4 times as well. Now I can get back to the serious work. Yeaaaa! Redid gui/font layout calculations. Looks okay in 6/8/9/11 point fonts. Added code to pop windows to front if already open when selected.

16/7/95

Worked on File checking stuff. Got basic 1 file check routine working. Have added Saddam virus check to floppy check. Added RLamer checking to floppy check.

Version 7.4

17/7/95

Added link virus tests to checklfile code. Now can start adding in main scanning code. Will do multiscan first Found bug in Bootblock remove code. Installing either 1.3 or 2.0 bootblock would cause a read from a random address and stuff up the bootblock. Added single file check. If Scan Files selected om Main window and a file is selected then that file will be checked for file/link viruses.

18/7/95

Skiing today. Great weather but -12 was a bit cold. Added in Busy pointer/Gadget inhibit while scanning directories. Added in File scanning code. Works until it hits a virus

19/7/95

Fixed bug in scanning code. Register got corrupted in another routine. Added scan window to scanning code. Seems to be working 100%. Looking good so far.

Version 7.5

20/7/95

Added STDOUT option. This will run Virus_Checker in a one shot mode. You need to give it a directory to scan. All stuff that would normally come up in a requester will be output to STDOUT. eg. Virus_Checker stdout ram: would check ram: and exit. With the CCCP virus in ram: the following is output to the shell window WARNING The File "ram:CCCP" is infected with the "CCCP" virus ALL error messages will also go out to the shell Added Bootblock virus checking in files. That is now all the file scanning stuff working as in the old version. Added Stats menu option. Gives a few numbers Added in checking of first file in startup-sequence Added option to SHELL. if AUTOSCAN is on command line then when VC gets a signal saying a watched file/dir has changed then it will scan it before displaying requester. Put Options button for previous on. Started on Arexx stuff. Added QUIT arexx command. See notes Added in SCAN arexx command.See Notes Added in RELOADBRAIN arexx command. Forces a reload of the brainfile Added in popup when hidden and program run again. Added in Scan if running and run again with a dir given

21/7/95

Changed action of Exchange Hide Interface. Will close all windows open. Also changed close gadget on main window. Clicking it will close all windows Added in Icon stuff. Turned up a few new bugs as well. Getting close to a release though. Added keyfile checking back into checker. Even closer

22/7/95

Worked on the *.guide most of day. Found a few small bugs going through when doing the docs. Fixed a bug with the default configuration. It was giving a legal path in the LHAPath.

Version 7.6

23/7/95

30/7/95

Added \$4eb9 Link detection to Link virus code. Will say Possible \$4eb9 Link Virus it it finds the right code Spent most of afternoon tracking done a bug with the File watching. If you watched any file and changed it the warning would be given. Then several false warnings. Changed it so that the Notify was ended then restarted but then got crashes all the time. So cleared out Notify structure after EndNotify() and StartNotify(). Seems to have cleared the problem Got installer script working (I hope) 24/7/95 Bug with \$4eb9 link detection. Bug in LHA checking. It was actually a bug in the key checking. Checked the key to late so that it was never initialised. Corrected a few spelling mistakes. Corrected bug if first file in startup-sequence was not in SYS:c/ Version 7.7 25/7/95 Fixed a few enforcer hits. Also some more work on guide. Added XFD command line and WB options. 26/7/95 Fixed a few minor spelling mistakes. Got catalogs for dutch and swedish languages in. Seems to be good so far 27/7/95 Only a few bits on the guide file today. Things must be just about ready for a release. Started work on adding an AppIcon. May be in or not. Depends how it works. 28/7/95 Spent hours looking for a bug in the Notify code only to find it a simple exchange of registers. I used the wrong one again. Assembly is hard at times. Added online help (sortof). pressing Help in Main window will spawn Multiview. The Virus_Checker.guide has to be in HELP: Version 7.8 29/7/95 Added Option to turn off Scan window when scanning files from Arexx. Some more work on guide file Fixed bug in Watch save. When no files to save it did not delete the old file. So when re-started it would reload the file again.

Worked on AppIcon. Seems to be working well. Dropping icons onto it checks them for viruses okay. Put Checksum checking back into code. For those hackers who don't know what they are doing. Version 7.9 31/7/95 Started working on ARexx interface to Autoscanning of changed files. Had to send this out due to a faulty script before Version 7.10 1/8/95 Worked more on Arexx inface and autoscanning 2/8/95 Worked on bug with XFD and unpack both turned off. Added option to turn AppIcon on/off Fixed bug in Arexx Scan Window. If off then no scan window at all. Worked on guide file again as well Version 7.11 5/8/95 Made it so help could be found in PROGDIR: or HELP:english/ Fixed up Install script again. Finally got Notify watching working in a way that seems good. Fixed up guide file again. 6/8/95 Fixed up bug in first file check. Was causing odd address error Internal release only Version 7.12 8/8/95 Changed install script to find VirusChecker.brain in L: and warn user if remove it or leave it. Leave only if running from WBStartup. 9/8/95 Found small bug in ASL code. d0 being set instead of d3. Didn't seem to do anything though. Crashes after ASL file selected and before scan window opens on WB2.1 machine??? 10/8/95 Found bug. I was using a WB3.0 or better routine to set the busy pointer. In WB2.04 and WB2.1 it was not there so crash!. Will check for any others

Version 7.13

Obviously my maths is no good and I got the test around the wrong way. WB3.0 uses the WB2 code and WB2 uses the WB3 code. Result Boom! again. Fixed this time hopefully.

Version 7.14

12/8/95

Fixed bug when deselecting LHA/LZH. It would crash when checking a LHA file Corrected guide file again and fixed a few spelling mistakes in main file.

13/8/95

Started work on Check Now stuff. May not be in release version as functioning. After 4 hours got it completely working. Seems good.

Version 7.15

15/8/95

Corrected small problem with File Watch window gadgets appearing to high under WB2.04 and 2.1. gadtools.library must handle things differently in 3 Updated nederlands catalog.

17/8/95

Changed how requester is displayed. Text is formatted first, then centred. Looks alot nicer. No bugs reports from beta testers yet.

22/8/95

Corrected small bug in Arexx interface. Not setting variables.

29/8/95

Corrected small mistake with CheckNow loading option. Watch file would save to PROGDIR: no matter what.

First release of file. Brainfile 1.22 in this version may vary from the released version but it is the same one.

Version 7.16

31/8/95

Added Illegal access virus to checker. Seems to detect it okay but stuffs up the removal. Time for real work so will work on it later

1/9/95

Fixed problem with crashing on 68000 machines when scanning bootblocks (I hope) Fixed illegal acces virus problems. Removes it now

2/9/95

Added FileGhost 2 virus to checker. Memory checks in brain file Fixed WatchNow window not closing on main window closure

3/9/95

Fixed problem where you could open CheckNow window multiple times